


## STEP-BY-STEP PROCESS FOR THE RECEIVING APP





1 Download the Receiving App.

Log in with your username (email address) and the password from the Welcome Activation email.

## **Main Menu Options**

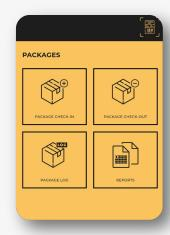
Once logged in, you will see the following options:

Package Check-In ·

Package Check-Out ·

Package Log ·

Reports •







1

Click on the Package Check-In icon.



- 2 For easy entry, scan the package label using the Scan Icon in the top right corner. This will automatically populate the shipping information.
- **3** Alternatively, enter the label information manually by filling out the required fields: sender's name, tracking number, carrier, and storage location.
- Click on Add package image to take a picture of the package as proof of delivery.
- **5** Once all information is entered, click on Log Package to receive a confirmation message.









Click on the Package Check-Out icon.





Filter the checkout by time, unit, or resident.





Select the package to be picked up from the displayed list and click on Multiple Check-out.





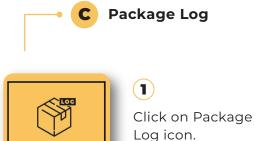
Review the package information. You can add a checkout picture and a checkout note. You can ask the resident to sign to complete the checkout.







Once all steps are completed, click on Multiple Check-out to receive a confirmation message.





- 2 View the history of package check-ins and check-outs. You can filter by time, unit, and resident.
- 3 Once you have selected your preferences, the system will automatically load the information.



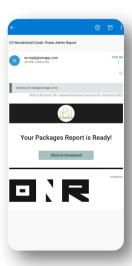






Withdraw reports for package check-ins and check-outs. You can filter by time, unit, user, check-in, check-out, and specific carriers.







After selecting your report preferences, click on Share Report. You will receive an email with a link to download the report in an Excel file (CSV).

**(2**)

If you have any problems or need additional assistance, don't hesitate to reach out to our dedicated support team at <a href="mailto:support@onrapp.com">support@onrapp.com</a>

